Modeling the impact of public benefits on family budgets in Allegheny County, PA

RECS 2020
October 13, 2020
Seth Chizeck, Allegheny County Department of Human Services
Seth Hartig, National Center for Children in Poverty, Bank Street College

What is the FRS?

- Calculates a family's net resources at various earnings levels. The calculation is (resources) – (expenses):
 - Resources = earnings + interest on savings + SSI + child support + TANF + SNAP + EITC + refundable portion of CTC
 - Expenses = Federal income taxes after nonrefundable credits + payroll taxes + state and local income taxes + sales taxes + child care costs + rent costs + utility costs + food costs + transportation costs + health care costs + disability-related costs + afterschool care costs + debt payments
- Produces graphical output that can model public benefits, marginal tax rates, and minimum wages.

What is the FRS?

- Public benefits the FRS currently models:
 - Medicaid/CHIP
 - TANF
 - CCDF subsidies
 - SSI/SSP
 - WIC
 - HCVP (Section 8)
 - LIHEAP
 - Child support
 - Pre-K and afterschool, where available
 - Free and reduced price meal programs
 - Federal, state, and local tax credits (e.g. EITCs, CTCs, CDCTCs, and Premium Tax Credits)
 - Public transportation
 - Lifeline

How our collaboration began

- Seth H. presented poster about the FRS at RECS 2018
- Seth C. knew of interest in a similar tool for Pittsburgh
- Seths worked together to tailor an FRS spreadsheet for Allegheny County.

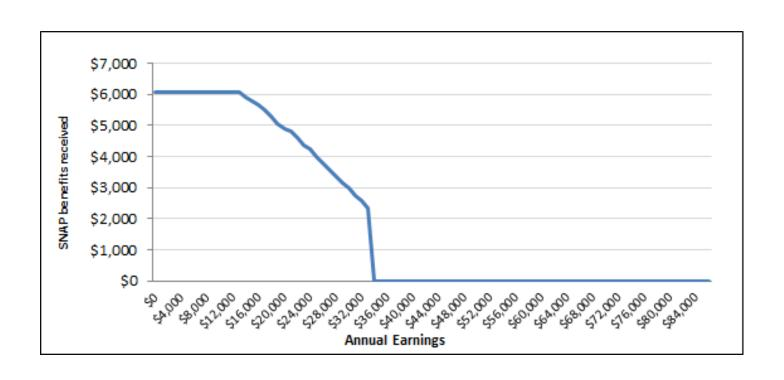
Public benefits in Allegheny County, PA

- Public benefits are administered by state government, not counties
- State supplemental SSI payments
- No state-level EITC
- Pittsburgh MSA uses small-area Fair Market Rents for Section 8

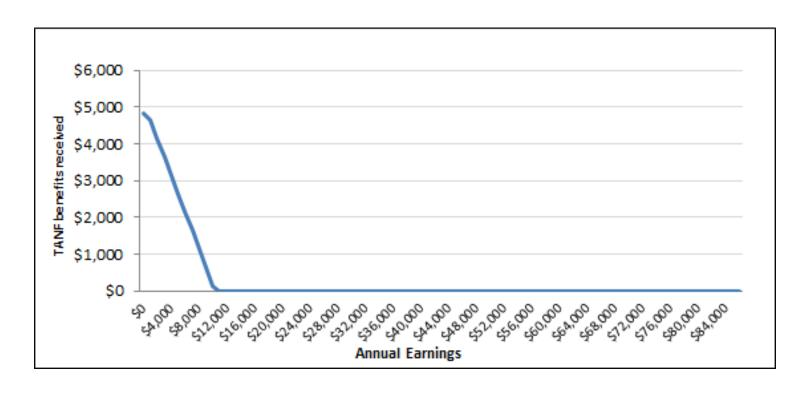
Budget simulation

- Budget simulation for the following Allegheny County family:
 - Single mother, age 26
 - Two children, ages 1 and 3
 - Receives child support for one child; NCP's earnings are \$30,000 per year
 - Works up to 40 hours per week, Monday through Friday, 9 am to 5 pm
 - Takes public transit to work
 - Breastfeeds the infant child
 - Pays \$100 per month on outstanding debt
 - Has \$800 in savings account
 - Uses STAR level 1 center-based child care
 - Receives a Housing Choice Voucher
 - Lives in an apartment with gas heating
 - 3 year-old is not enrolled in public pre-K
 - Starting hourly wage is \$12.50 per hour

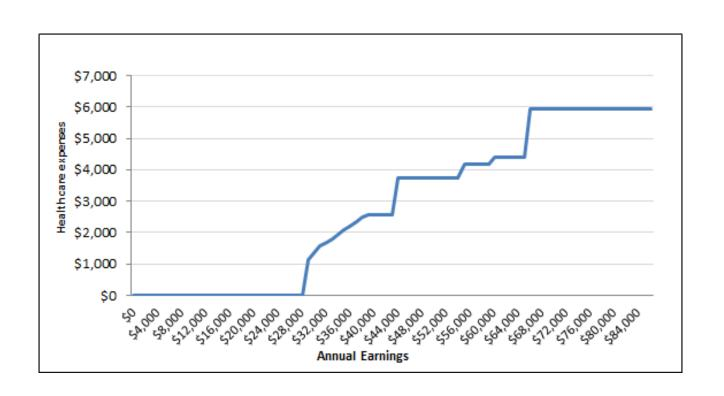
Budget simulation - SNAP



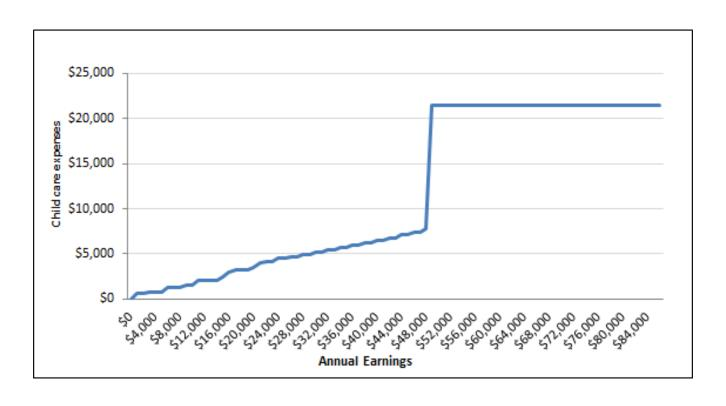
Budget simulation - TANF



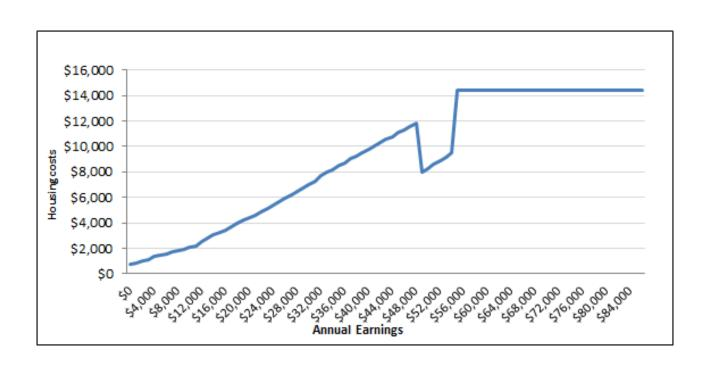
Budget simulation - Health care expenses



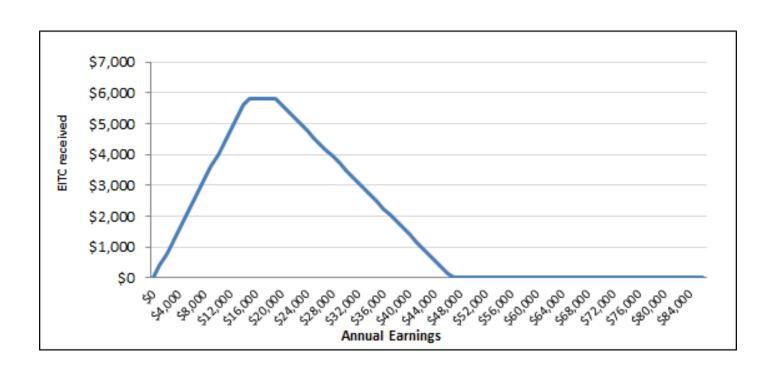
Budget simulation - Child care expenses



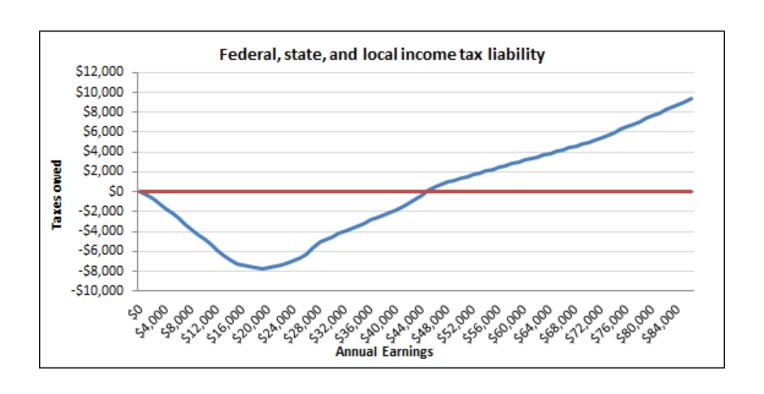
Budget simulation - Housing costs



Budget simulation - EITC



Budget simulation - Taxes



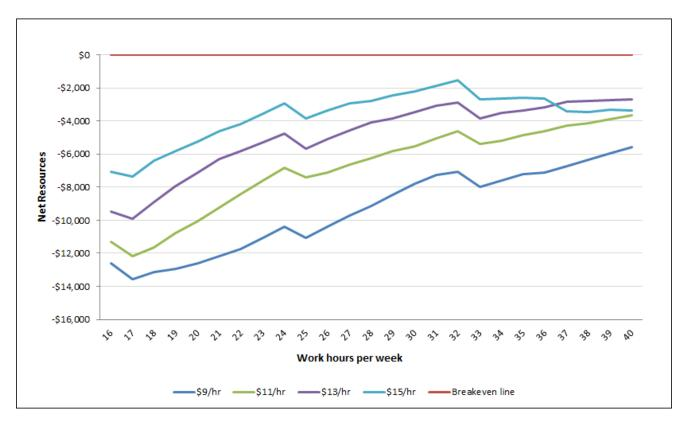
Other components of net resources

- Earnings from wages
- LIHEAP, incorporated in housing costs
- Food expenses, based on USDA low cost food plan
- "Other necessities", such as clothing, personal care items, household repairs, and telephone costs.
- Lifeline subsidy, incorporated into "Other necessities" calculation
- Sales taxes
- Costs related to disability, such as additional equipment people might need in order to work
- After school child care costs
- Debt payments

Budget simulation - Net resources



Simulation of minimum wage increase



Next steps

- Allegheny County is part of federal project to develop a new FRS geared towards use by human services clients and case workers.
- Long-term vision for FRS is to create open source code for localities to use to maintain their own versions of the tool
- NCCP is open to collaborations to create new locally-tailored versions of the FRS.

Using the FRS online



ABOUT NCCP

PUBLICATIONS

DATA TOOLS

STATE PROFILES

TOPICS

PROJECTS

NEWSROOM

BLOG

Family Resource Simulator

The Family Resource Simulator illustrates the impact of "work supports"—such as earned income tax credits and child care assistance—on the budget of a hypothetical family. Based on the answers provided on steps 1 through 7, the Simulator generates graphs that show how family resources and expenses change as earnings increase. Create your own scenario by following the steps below or see sample results. A related tool, the Basic Needs Budget Calculator, allows users to see how much income is necessary to cover a family's basic expenses.



State











Supports









Insurance Expenses

Results














also of interest

- · Read about how the Family Resource Simulator was used to model potential policy changes in Colorado and Ohio in 2015 and in Florida in 2016
- Learn more about the policies included in the Family Resource Simulator on our Work Supports page and related publications.
- Learn more about Low-Wage Work





Thanks!

Seth Chizeck: seth.chizeck@alleghenycounty.us

Seth Hartig: shartig@bankstreet.edu





Bank Street Graduate School of Education